Technical Information

Vickers by Danfoss

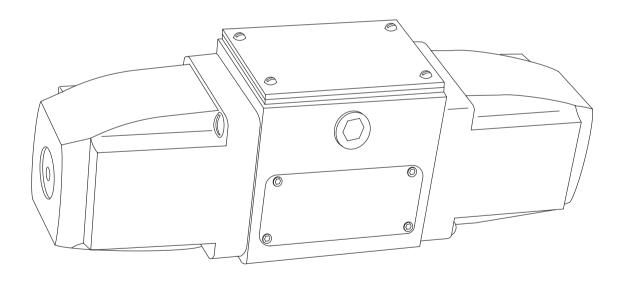
Directional Controls

BC459430347101en-000101



Wet Armature, Solenoid Operated, Directional Valves

DG4S4-01*(*)B/C-W3*-50

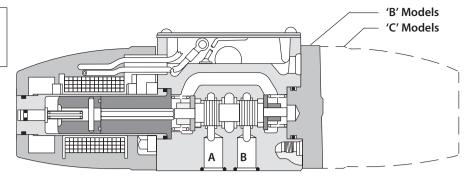






WARNING

Use this drawing for parts information only.



Model	Spool	Diagram Plate	Spool Kit
DG4S4-010B/C-W-*-50	463385	290341	940711
DG4S4-011B/C-W-*-50	463386	290342	940712
DG4S4-012B/C-W-*-50	463387	290343	940713
DG4S4-013B/C-W-*-50	463388	290344	940714
DG4S4-016B/C-W-*-50	463389	290345	940715
DG4S4-0168B/C-W-*-50	403369	577480	♦ 940714
DG4S4-017B/C-W-*-50	462200	290346	940716
DG4S4-0178B/C-W-*-50	463390	577482	♦ 940715
DG4S4-018B/C-W-*-50	463391	290340	940717
DG4S4-0133B/C-W-*-50	463392	577484	940718

Assemble type 1 spool with relieved land toward "A" port. Assemble type 3 spool with narrow land toward "A" port.

Spool kit includes spool, diagram plate, seal kit and parts prefixed with a closed square symbol (

DG4S4-01*B/C-W-*-50

◆ A type "68" spool kit is the same as the type "6" except a different diagram plate is used and the "B" model solenoid is assembled on the opposite end of the valve. A type "68" pilot valve is required for a (C) spring centered two stage valve with "4" or "8" type main stage spools.

A type "78" spool kit is the same as the type "7" except a different diagram plate is used. A type "78" pilot valve is required for a (D) pressure centered two stage valve with "4" or "8" type main stage spools.

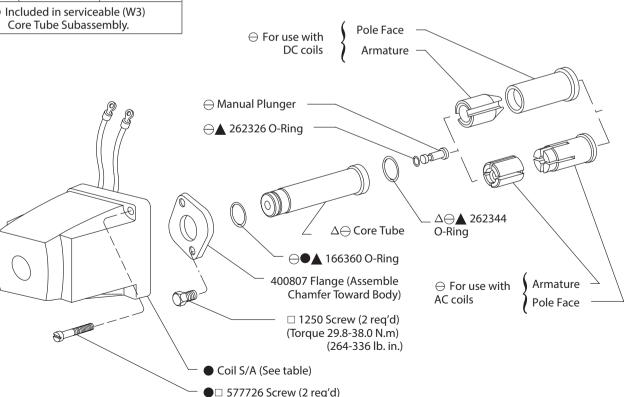
Note

Right hand assembly shown (B models). For left hand assembly all parts, except body, are reversed. Example of left hand model: DG4S4-012B-W-*-50-LH.

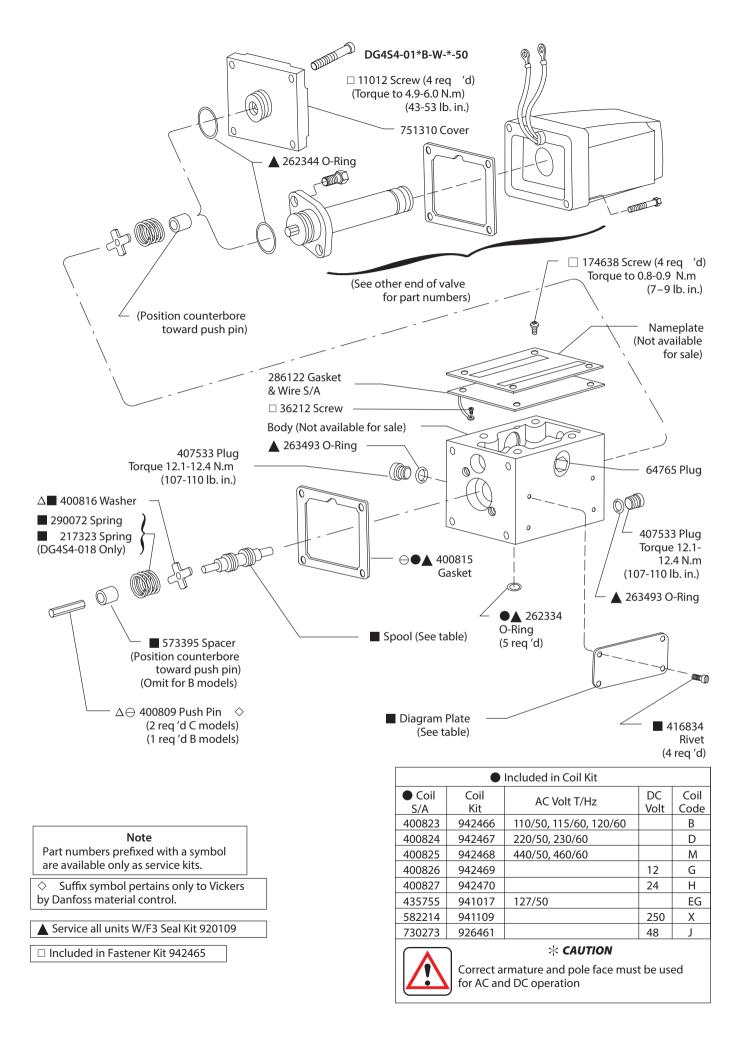
> Δ Assemble washer with sharp break edge toward outside of valve.

Coil	"W" Non-	"W3"		
Type	Serviceable	Serviceable		
AC	△ 926593	941034		
DC		941035		
O Included in consiscable (M2)				

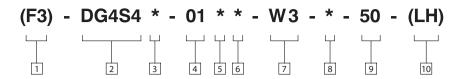
→ Included in serviceable (W3) Core Tube Subassembly.



(Torque 1.4-1.8 N.m)(12-16 lb. in.)



Model Code



- 1 Seal Material
- F3 Seals for mineral oil and fire resistant fluids
- 2 Model Series
- DG3S4 Directional valve, subplate or manifold mounted, solenoid operated, sliding spool, 4 way flow direction
- **3** Solenoid Indicator Lights

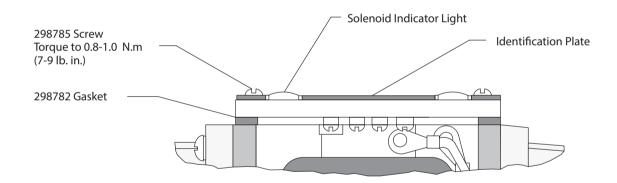
L - Light

Omitted - None

- 4 Series
- 5 Spool Type
- 6 Spring
- **B** Spring centered/one solenoid
- C Spring centered

- **7** Wet Armature Type
- W Non-serviceable core tube S/A W3 - Serviceable core tube S/A
- 8 Coil Identification Letter
- 9 Design
- Left Hand Assembly "B" Models Only

For models with Solenoid Indicator Lights



Solenoid Indicator Light Kit (Includes all parts identified)				
Voltage Range	Kit			
100 thru 127	941615			
192 thru 233	941617			

Note

Refer to parts drawing I-3487-S for models with plug-in feature.

For satisfactory service life of these components use full flow filtration to provide fluid which meets ISO cleanliness code 20/18/15 or cleaner. Selections from Danfoss OF P, OFR, and OFRS series are recommended.



Products we offer:

- Cartridge valves
- DCV directional control valves
- Electric converters
- Electric machines
- Electric motors
- Gear motors
- Gear pumps
- Hydraulic integrated circuits (HICs)
- · Hydrostatic motors
- Hydrostatic pumps
- Orbital motors
- PLUS+1® controllers
- PLUS+1® displays
- PLUS+1° joysticks and pedals
- PLUS+1® operator interfaces
- PLUS+1° sensors
- PLUS+1® software
- PLUS+1* software services, support and training
- Position controls and sensors
- PVG proportional valves
- Steering components and systems
- Telematics

Hydro-Gear www.hydro-gear.com

Daikin-Sauer-Danfoss www.daikin-sauer-danfoss.com **Danfoss Power Solutions** is a global manufacturer and supplier of high-quality hydraulic and electric components. We specialize in providing state-of-the-art technology and solutions that excel in the harsh operating conditions of the mobile off-highway market as well as the marine sector. Building on our extensive applications expertise, we work closely with you to ensure exceptional performance for a broad range of applications. We help you and other customers around the world speed up system development, reduce costs and bring vehicles and vessels to market faster.

Danfoss Power Solutions – your strongest partner in mobile hydraulics and mobile electrification.

Go to www.danfoss.com for further product information.

We offer you expert worldwide support for ensuring the best possible solutions for outstanding performance. And with an extensive network of Global Service Partners, we also provide you with comprehensive global service for all of our components.

Local	l add	racc

Danfoss Power Solutions (US) Company 2800 East 13th Street Ames, IA 50010, USA Phone: +1 515 239 6000 Danfoss Power Solutions GmbH & Co. OHG Krokamp 35

D-24539 Neumünster, Germany Phone: +49 4321 871 0 Danfoss Power Solutions ApS Nordborgvej 81 DK-6430 Nordborg, Denmark Phone: +45 7488 2222 Danfoss Power Solutions Trading (Shanghai) Co., Ltd. Building #22, No. 1000 Jin Hai Rd Jin Qiao, Pudong New District Shanghai, China 201206 Phone: +86 21 2080 6201